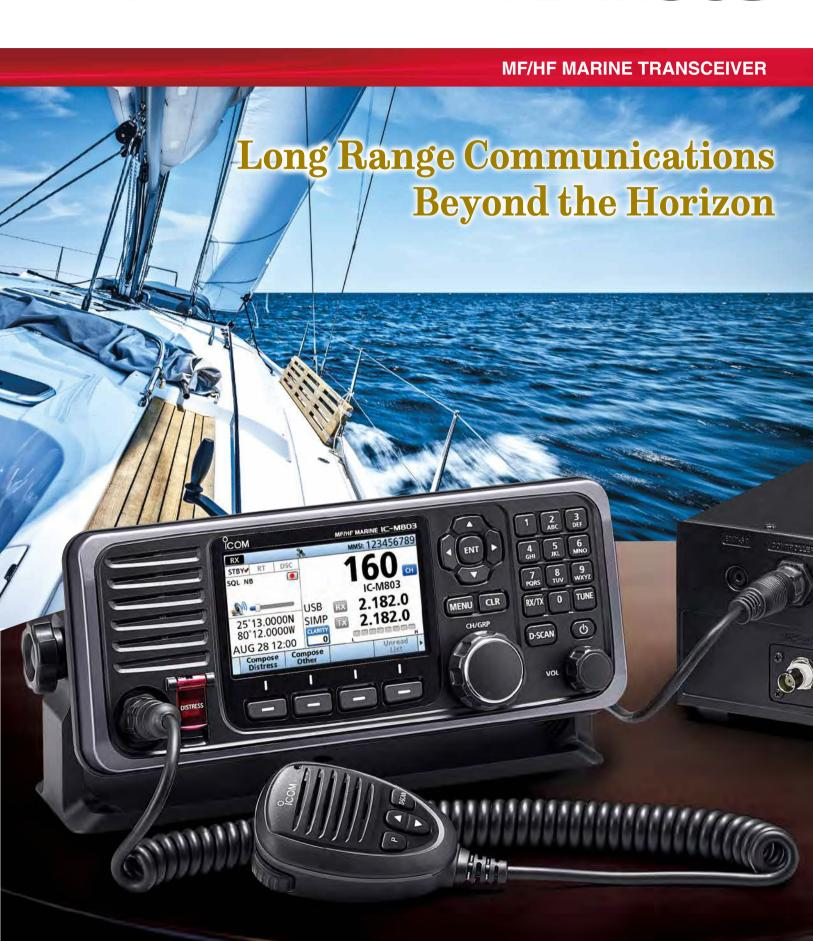


IC-M803



Class E DSC MF/HF SSB Radio with

Distress Button for Emergency

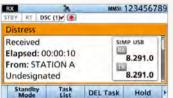
If in an emergency situation, press the large independent Distress button to send an automated digital Distress signal. The digital distress signal with GPS coordinates calls for help from other ships or coast stations.



Distress button with a spring-loaded cover

Built-in DSC Watch-Keeping Receiver with the Multiple Task Mode

The dedicated DSC watch-keeping receiver continuously scans the six distress channels in rotation. A total of 100 MMSI numbers (75 Individual and 25 Group) for DSC calls can be stored with a 10-character ID name. When you receive a DSC call, while you are in process with another DSC call, the IC-M803 can hold both DSC procedures to switch between the DSC calls with the Multiple Task Mode function.



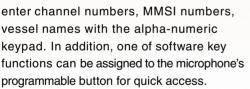


RX	M	MSI: 12345678
STBY RT DSC (1)	DSC Scan	
	Distress:	Routine:
Sul _	8M	2.177.0 4.219.5
25/42 200001	CHO FOR	6.331.0
25 13.0000N 80 12.0000W	16M 4M	8.436.5
14.4		12.657.0
AUG 28 12:00	12M 6M	16.903.0
Compose Com Distress Otl	pose	Task List

DSC Scan screen

Intuitive User Interface

A combination of the large main dial and software keys at the bottom of the display, provides simple operation and easy access to often used functions. You can smoothly



4.3 inch Wide Viewing Angle Color TFT Display

The 4.3 inch color TFT display provides an almost 180 degree very wide viewing angle and displays high resolution characters and function icons. You can clearly see the display information from various viewing angles. So the radio can be installed without choosing the installation place. The night mode display ensures good readability in low light conditions.





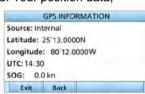
Night mode screen

Menu screen

Integrated GPS Receiver

The GPS receiver which includes GPS, GLONASS and SBAS function, is integrated into the IC-M803. Your position data,

course, speed and UTC data can be received with a simple connection to the supplied GPS antenna. The position data can be output from the NMEA 0183 port for use with other devices.



GPS Information screen



Color TFT Display

Two Minutes Instant Replay Memory

The Instant Replay function automatically saves the received audio. You can replay the received audio, and not miss any incoming calls.

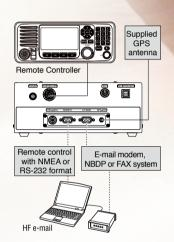
Advanced RF Direct Sampling System

The latest digital signal processing system is employed to the IC-M803. The system totally improves receiver sensitivity, and audio clarity over conventional radio systems.

Ready for HF E-mail Operation

The IC-M803 can be set to memorize your HF e-mail access frequency, mode and bandwidth setting into the e-mail channels. Up to 160 e-mail frequency channels, and connection terminals for a PC and e-mail modem are available.

*Please consult with an HF e-mail provider for details.



And more

- 150 W (PEP) of powerful RF output
- Optional AT-140 automatic antenna tuner
- IPX7 waterproof remote controller
- 0.5-29.999 MHz continuous receiver coverage
- NMEA 0183 Version 4.10 data input/output (4800–38400 bps)

MF/HF MARINE TRANSCEIVER

IC-M803



SPECIFICATIONS

		GENERAL	
	Receive	500 kHz-29.9999 I	MHz (Continuous)
_		1.6-2.9999, 4.0-4.	
Frequency coverage	Transmit	8.0–8.9999, 12.0–13.9999, 16.0–17.9999,	
		18.0-19.9999, 22.0-22.9999, 25.0-27.5000 MHz	
	DSC	2.1875, 4.2075, 6.312	20, 8.4145, 12.5770, 16.8045 MH
Mode	TV/DV	J3E (USB, LSB), J2B (AFSK), F1B (FSK), A1A	
	TX/RX		(* H3E receive only)
	DSC	J2B	
Antenna impedance		50 Ω (unbalanced)	
Usable temperature range		-20°C to +55°C, -4°F to +131°F	
Frequency stability	TX/RX	±10 Hz (below 29.999 MHz)	
	DSC		
		±10 Hz	
	/ requirement	13.6 V DC ±15% (Negative ground)	
Current drain		Less than 3.0 A (Maximum audio output)	
(at 13.6 V DC	C) Transmit	30 A (Maximum output power)	
Dimensions	Main unit	240 × 94 × 238 mm, 9.4 × 3.7 × 9.4 in (W × H × D)	
(Projections not included)	Controller	274 × 114 × 86 mm, 10.8 × 4.5 × 3.4 in (W × H × E	
	Main unit	4.41 kg, 9.7 lb (approximate)	
Weight	Controller	760 g, 1.7 lb (approximate)	
		TRANSMITTER	,
Output powo	r		I PEP (solostable)
Output power		150, 100, 60, 20 W PEP (selectable) Less than -62 dB (Peak output power)	
Spurious emissions		` ' ' '	
Carrier suppression		More than 40 dB (Peak output power)	
Unwanted sideband suppression		More than 55 dB (Peak output power with 1500 Hz AF Input)	
Microphone i	mpedance	600 Ω	
		RECEIVER	
Sensitivity			
		at 20 dB SINAD	at 10 dB S/N
	0.5-1.5999 MHz	30 dBμV emf	16 dBμV
J3E, A1A	1.6-1.7999 MHz	13 dBμV emf	–1 dBμV
,,,,,,,,	1.8-29.9999 MHz	8 dBµV emf	–6 dBμV
J2B, F1B	1.6-1.7999 MHz	4 dBμV emf	–10 dBμV
	1.8-29.9999 MHz	–1 dBµV emf	–15 dBμV
НЗЕ	0.5-1.5999 MHz	44 dBμV emf	30 dBμV
	1.6-1.7999 MHz	30 dBμV emf	16 dB <i>μ</i> V
	1.8-3.9999 MHz	24 dBμV emf	10 dB <i>μ</i> V
		6 dBµV emf (at 20	dB SINAD)
DSC Sensitivity (J2B)		-8 dBμV (at 10dB S/N) -6 dBμV emf (at 1% BER)	
	TX/RX	More than 70 dB (0.5–29.9999 MHz)	
Spurious		More than 70 dB	
	IDSC	4.0 W at 10% distortion with a 4 Ω load	
response	DSC		rtion with a 4 O load
Spurious response Audio output Clarity variab	power		rtion with a 4 Ω load

Applicable IP Rating

, .bb	9
Ingress Protection S	tandard
Remote controller	IPX7 (1 m depth water for 30 minutes)

Supplied accessories:

- Remote controller DC power cable
- Remote control cable (5 m. 16.4 ft)
- GPS antenna (5 m, 16.4 ft cable)
- Mounting bracket kits
 ACC plugs
- Microphone, HM-214H
- Microphone hanger

Class D DSC VHF Radio with Integrated AIS Receiver

VHF MARINE TRANSCEIVER IC-M605

The IC-M803 is designed to be a companion to our VHF transceiver IC-M605.

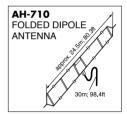


The front panel layout, color TFT display and user interface are similar to each other. Take advantages of the shared functionality to complete your communications needs.

OPTIONAL ACCESSORIES

















Icom, Icom Inc. and the Icom Iogo are registered trademarks of Icom Incorporated (Japan) in Japan, the United States, the United Kingdom, Germany, France, Spain, Russia, Australia, New Zealand and/or other countries. All other trademarks are the properties of their respective holders

Icom Inc.

1-1-32, Kamiminami, Hirano-Ku, Osaka 547-0003, Japan Phone: +81 (06) 6793 5302 Fax: +81 (06) 6793 0013

www.icom.co.jp/world

Count on us!

Icom America Inc. www.icomamerica.com

Icom Canada www.icomcanada.com

Icom Brazil

E-mail: sales@icombrazil.com

Icom (Europe) GmbH www.icomeurope.com

Icom Spain S.L. www.icomspain.com

Icom (UK) Ltd. www.icomuk.co.uk

Icom France s.a.s. www.icom-france.com

Icom (Australia) Pty. Ltd. www.icom.net.au

Your local distributor/dealer: